
Application Note Substitute

RRT42.x PM2-500

SMART SENSOR BUSINESS









General Information

- Replacement for RRT42, 2 beam Type 4, PL-e light grid with relay output replacement
- \succ Due to change at the standards, the proposal is always a 3 beam system.
 - > 0.5 50 m Range: MLD520-R3L and MLD500-T3L with field relay box ML2R-RM2
 - Replacement with no changing in the cabinet due to the relay box
 - Space for relay box ~ 1.5 m distance from MLD520-R3L

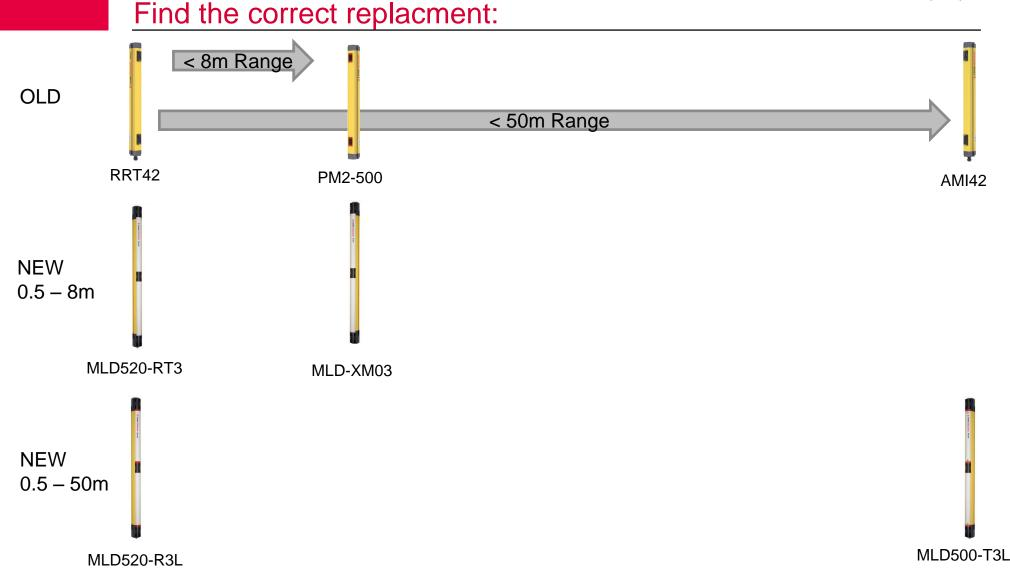


- Replacement with no changing in the cabinet due to the relay box
- Space for relay box ~ 1.5 m distance from MLD520-R3L



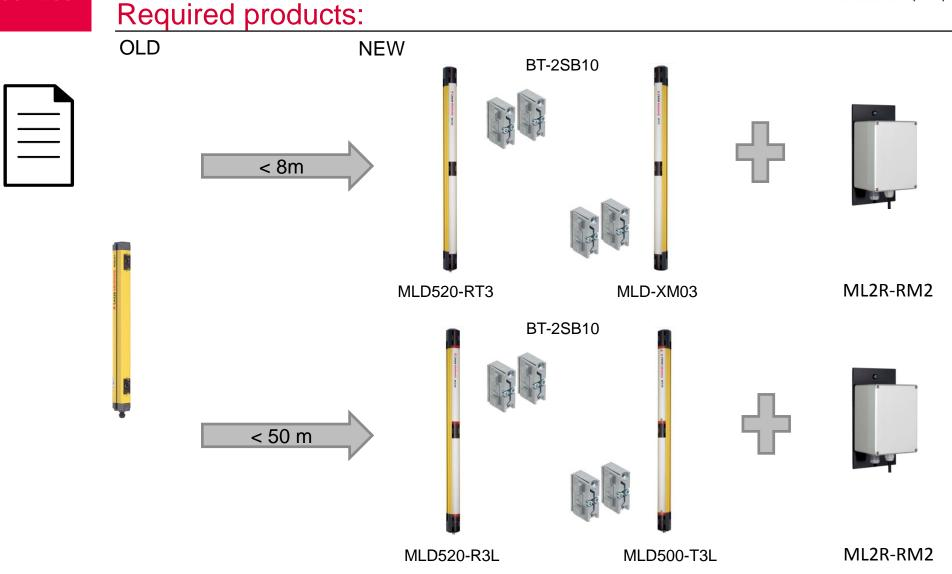
SMART SENSOR BUSINESS

Leuze electronic



SMART SENSOR BUSINESS

Leuze electronic



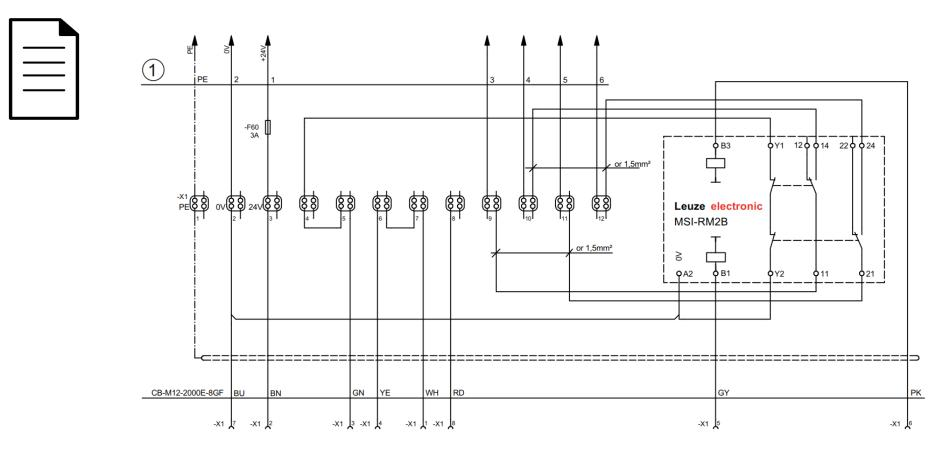




the sensor people

Substitute SLS 78/RE with MLD; Solution 1

Internal wiring of the ML2R-RM2 relay box







Article code	part no.	spezial	note
RRT42	50029527		
RRT42/W	51000005	Hirschman plug	Cut plug / wiring direct at ML2R-RM2
RRT42-900/W	909647	Hirschman plug, 900 mm Beam distance	Cut plug / wiring direct at ML2R-RM2; 3 – beam system do have 800 mm check application
RRT42.5	909676	Cable glands M20x1.5	
RRT42.2	909680	Hirschman plug + 15m cable	Cut plug / wiring direct at ML2R-RM2
RRT42.3	909681	End cap with Muting lamp	Add Part no: 50135453 or other lamp
RRT42/G	909685	Hirschman plug	Cut plug / wiring direct at ML2R-RM2



the sensor people

Note:

Please pay attention to the following points:

- MLD520R3L & MLD500T3L solution with alignment laser aid
- If the unit is mounted in a column, the MLD series will fit at the same column. Mounting height for the lowest beam is standard on 300 mm above the floor / conveyer. Mounting is also usual between 100 300 mm lowest beam.
- different response time, RRT42 (<20 msec); MLD520+ML2R-RM2 (<45 msec)
- Different housing, RRT42 unit are ~ 684 mm long, MLD520-x3x are ~ 900 mm long

Any questions!?



Technical Hotline +49 7021 573 -110

E-Mail: service.protect@leuze.com



Did you know...



the sensor people

...WE KEEP YOU SUPPLIED WORLDWIDE

On-Site service, repairs and device replacement service

- FAST ASSISTANCE DURING START-UP
- FAST HELP WORLDWIDE
- IN THE CASE OF EMERGENCY WE ARE AVAILABLE
 AROUND THE CLOCK

For emergencies, the Leuze electronic On-Call Service is available to you around the clock at +497021573 - 0.







Headquarters Leuze electronic GmbH + Co. KG In der Braike 1, 73277 Owen, Germany www.leuze.com

